

nmma.org

ECONOMIC SIGNIFICANCE OF RECREATIONAL BOATING IN

TENNESSEE

CONGRESSIONAL DISTRICT 6

Number of Recreational Boats*

37,244

Recreational Boating Industry Businesses

95

Total Jobs

3.454

Annual Recreational Boating-Related Spending

\$183.8 MILLION



ECONOMIC IMPACT OF RECREATIONAL BOATING:

\$436.3 MILLION

RECREATIONAL BOATS IN TN-6

TOTAL BOATS*	> 37,244
REGISTERED BOATS	37,244
Power boats	32,313
PWCs	4,431
Sailboats	332
Other Boats	168
HOUSEHOLDS PER BOAT	7.5

POWER BOATS 87%







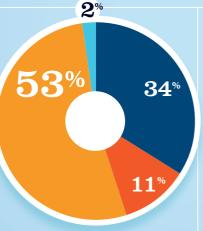


* Total boats are registered boats as reported by states to the USCG.

RECREATIONAL BOATING **CREATES JOBS IN TN-6**

TOTAL BOATING JOBS	1,194
Boat Building	20
Motor / Engine Mfgr.	3
Accessory / Supplies Mfgr.	626
Dealers / Wholesalers	135
Boat Services	410

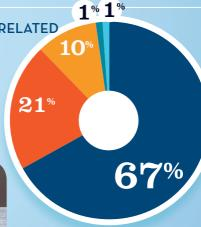




- BOAT BUILDING
- MOTOR/ENG. MFGR. †
- ACC./SUPPLIES MFGR.
- DLRS/WHOLESALERS BOAT SERVICES † 0%

RECREATIONAL BOATING-RELATED **BUSINESSES IN TN-6 TOTAL BUSINESSES** 95 **Boat Building** Motor / Engine Mfgr. Accessory / Supplies Mfgr. 9 Dealers / Wholesalers 20 **Boat Services**





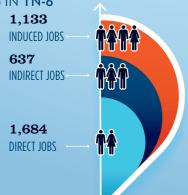
- BOAT BUILDING
- MOTOR/ENG, MFGR.
- ACC./SUPPLIES MFGR.
- BOAT SERVICES

DLRS/WHOLESALERS

ESTIMATED JOBS IMPACT OF RECREATIONAL BOATING-RELATED SPENDING IN TN-6

EST. TOTAL JOBS	3,454
EST. TOTAL LABOR INCOME	\$144.0
Est. Direct Income	\$58.9
Est. Indirect Income	\$35.5
Est. Induced Income	\$49.6





RECREATIONAL BOATING **INDUSTRY SALES IN TN-6**

	MILLIONS
Boat Building	\$5.2
Motor / Engine Mfgr.	\$1.8
Accessory / Supplies Mfgr.	\$110.7
TOTAL MFGR. SALES	\$117.7
Dealers / Wholesalers	\$69.3
Boat Services	\$87.4
TOTAL RETAIL & SERVICES SALES	> \$156.7
POAT RUIL DING DI RS/WHOLESALERS	

- MOTOR/ENG. MFGR.
- BOAT SERVICES
- ACC./SUPPLIES MFGR.

